



# SL-T0603SRC020-L55 DATA SHEET

 SPEC. NO.
 :
 SZ16071802

 DATE
 :
 2020/07/30

 REV.
 A/1

Approved By:

Checked By:

Prepared By:

Part No.	SL-T0603SRC020-L55	Page	1 of 8
			LG-QR-R009-01

# LIGHT ELECTRONICS CO., LTD.

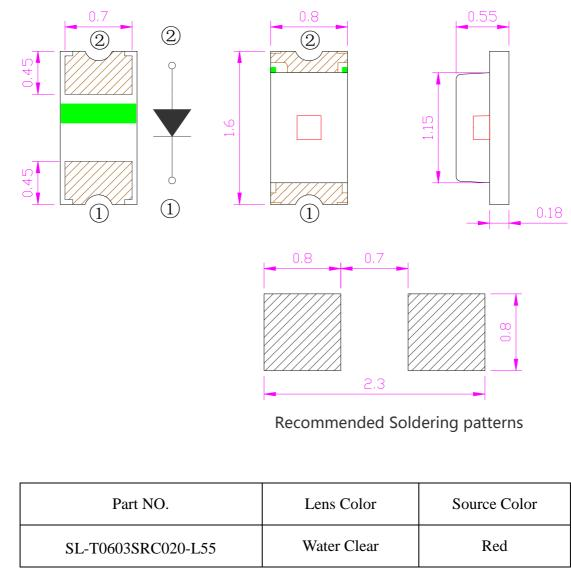
# LIGHT



# Features

- Pb free product—RoHS compliant
- Low power consumption, High efficiency
- Reliable and rugged
- Long life solid state reliability
- Viewing Angle: 140°

# Package Dimension



#### Notes:

- 1. All dimensions are in millimeters.
- 2. Tolerance is  $\pm 0.10$ mm unless otherwise noted
- 3. Specifications are subject to change without notice.





## Absolute Maximum Ratings at Ta=25℃

Parameter	MAX	Unit	
Power Dissipation	72	mW	
Peak Forward Current <sup>*2</sup>	60	mA	
Continuous Forward Current	20	mA	
Reverse Voltage	5	V	
Electrostatic Discharge(HBM) <sup>*3</sup>	2000	V	
Moisture Sensitivity Level <sup>*1</sup>	4		
Operating Temperature Range	$-40^{\circ}$ C to $+85^{\circ}$ C		
Storage Temperature Range	$-40^{\circ}\mathrm{C} \text{ to} + 100^{\circ}\mathrm{C}$		
Reflow Temperature	260°C for 10 Seconds MAX.		

#### 1. Storage:

- (1). Storage requirements before vacuum bag opened: Temperature<30°C, Humidity<65%RH;
- (2). Check air leakage and vacuum bag damage before opened. If there is any issue found, check the humidity indicator card immediately after bag opened:
  - a. If color changes on "10% circle" of the humidity indicator card only and not the circles of 20% and above, components can be used without additional handling;
  - b. If color changes on both 10% and 20% circles but not the circles of 30% and above, components must be dehumidified according to the conditions of bullet (5);
  - c. If color changes on 10%, 20%, and 30% circle or above, the product should be returned to the supplier for high temperature dehumidification;
- (3). After bag opened, manual soldering or reflow process must follow the following requirements:
  - a. Complete soldering / reflow within 72 hours;
  - b. Requirements of working environment: Temperature<30°C, Humidity<60%RH;
- (4). If the working condition is outside (3)a requirement, the components must be dehumidified according to the conditions of bullet (5);
- (5). Low temperature dehumidification: temperature 60-65 °C, at least 24 hours;
- (6). Shelf life: 90 days. If it's over 90 days from the production date on the package label, the components must be dehumidified according to the condition of bullet (5). If customer is unable to dehumidify, return components to LIGHT for dehumidification.

#### 2. Peak Forward Current:

Condition for is IFP pulse : Pulse Width  $\leq 0.1$  ms and duty  $\leq 1/10$ .

#### 3. Caution in ESD:

Static Electricity and surge damages the LED. It is recommend to use a wrist band or anti-electrostatic glove when handling the LED. All devices, equipment and machinery must be properly grounded.



## Electrical Optical Characteristics at Ta=25°C

Parameter	Symbol		Min.	Тур.	Max.	Unit	Test Condition			
	Iv	S10	71		112	mcd				
Luminous Intensity		S11	112		145		I <sub>F</sub> =20mA (Note 1)			
		S12	145		185					
Viewing Angle	$2\theta_{1/2}$			140		Deg.	(Note 2)			
Peak Emission Wavelength	λp			635		nm	I <sub>F</sub> =20mA			
Dominant Wayalan ath	λd	R1	619		624	nm			$I = 20 \text{ m} \Lambda (\text{Noto } 2)$	
Dominant Wavelength		R2	624		629		$I_F=20mA$ (Note 3)			
Spectral Line Half-Width	Δλ			15		nm	I <sub>F</sub> =20mA			
Forward Voltage	V <sub>F</sub>		1.8		2.4	V	I <sub>F</sub> =20mA			
Reverse Current		R			10	μA	V <sub>R</sub> =5V			

#### Note:

1. Luminous intensity is measured with a light sensor and filter combination that approximates the CIE eye-response curve. Tolerance of Luminous Intensity:  $\pm 15\%$ .

2.  $\theta_{1/2}$  is the off-axis angle at which the luminous intensity is half the axial luminous intensity.

3. The dominant wavelength,  $\lambda d$  is derived from the CIE chromaticity diagram and represents the

single wavelength which defines the color of the device. Tolerance of Dominant Wavelength:  $\pm 1.0$ nm.

4. Tolerance of Forward Voltage:  $\pm 0.1$  V.

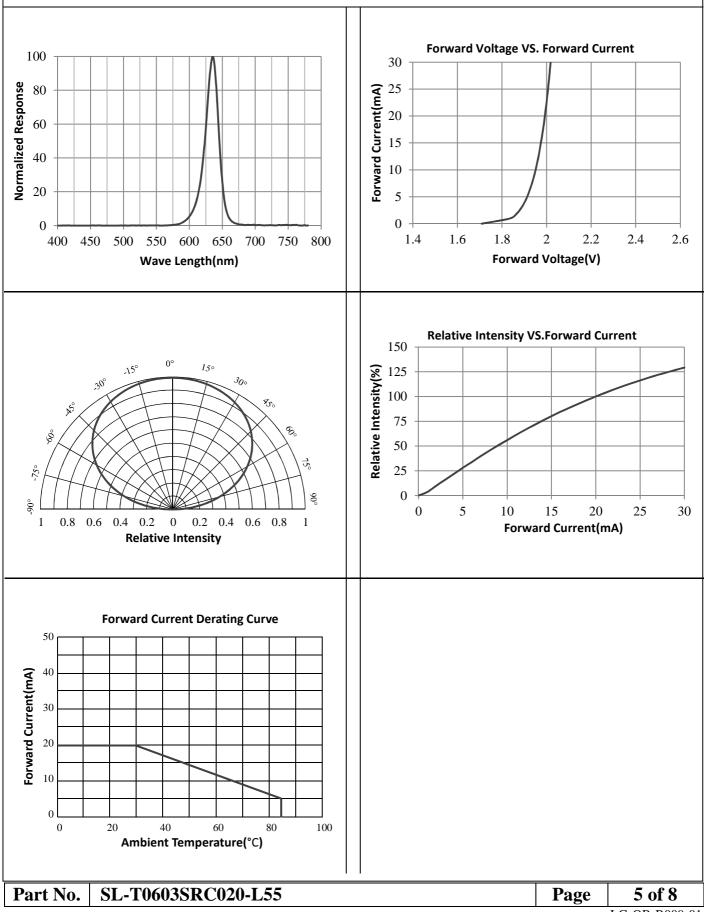
Part No.	SL-T0603SRC020-L55	Page	4 of 8
----------	--------------------	------	--------

# LIGHT



# Typical Electrical / Optical Characteristics Curves

(25°C Ambient Temperature Unless Otherwise Noted)



# LIGHT

## LIGHT ELECTRONICS CO., LTD.



## Label Explanation

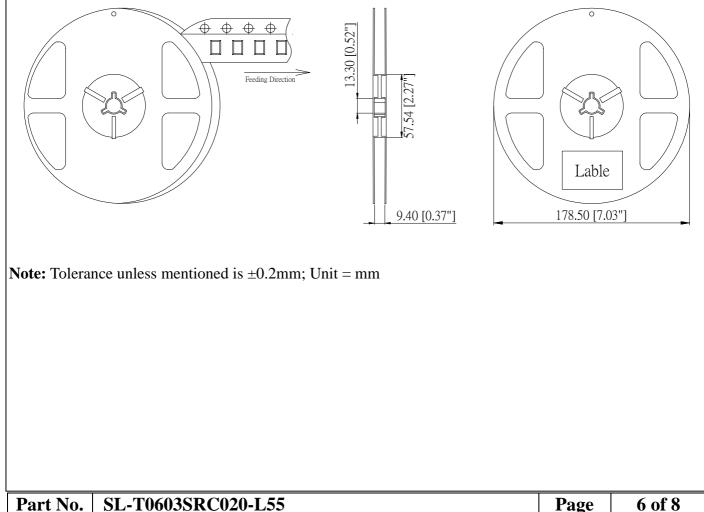
LIGHT Universal Label (Reel Label)



Customer Defined Label (Aluminum Moisture Proof Bag Label)

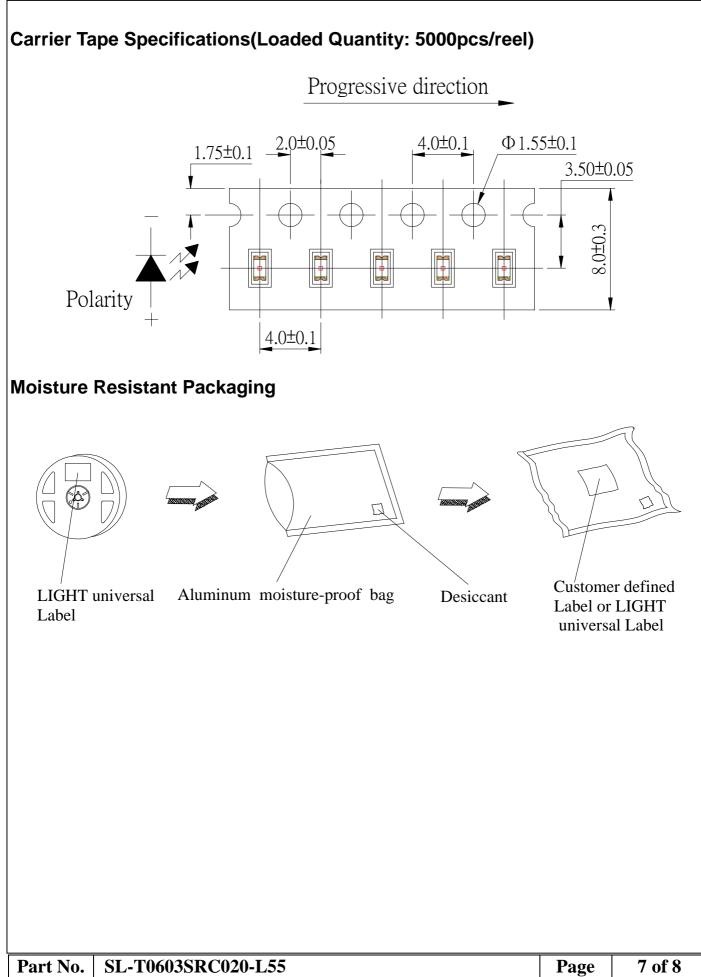
LIGHT	深圳莱特光电股份有限公司 Light Electronics CO., LTD.	RoH	IS
产品型号 MODEL NAME: 数量 QUANTITY: 等级 BIN: 包装日期 PACKING DATE: 客户料号 CUSTOMER P/N:			LOT NO. :

## **Reel Dimensions**





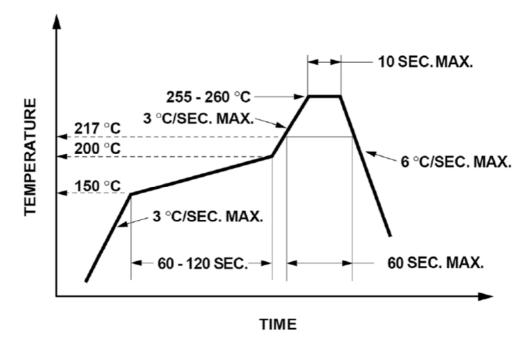








## Suggest IR Reflow Condition For Lead Free



- 1. Reflow soldering should not be done more than two times.
- 2. When soldering, do not put stress on the LEDs during heating.

### Soldering iron

- 1. When hand soldering, the temperature of the iron must less than 300°C for 3 seconds.
- 2. The hand solder should be done only once.

## Repairing

Repair should not be done after the LEDs have been soldered. When repairing is unavoidable, a double-head soldering iron should be used (as below figure). It should be confirmed beforehand whether the characteristics of LEDs will or will not be damaged by repairing.

