



SL-T4234PDB120-L375 **PHOTO Diode DATA SHEET**

 SPEC. NO.
 :
 SZ18071602

 DATE
 :
 2021/03/19

 REV.
 :
 B/4

Approved By:

Checked By:

Prepared By:

Part No. SL-T4234PDB120-L375

Page 1 of 9

LIGHT ELECTRONICS CO., LTD.

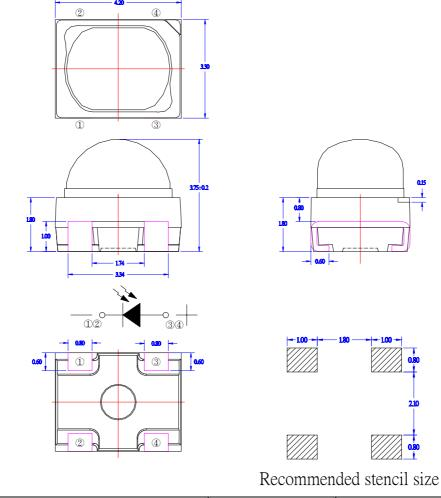
LIGHT

RoH

Features

- Pb free product—RoHS compliant
- High Photo Sensitivity
- Reliable and rugged
- Long life solid state reliability
- Sensitivity angle: 85°

Package Dimension



Part NO.	Chip Material	Lens Color
SL-T4234PDB120-L375	Silicon	Black

Notes:

- 1. All dimensions are in millimeters.
- 2. Tolerance is ± 0.10 mm unless otherwise noted.
- 3. Specifications are subject to change without notice.

Part No. SL-T4234PDB120-L375



Absolute Maximum Ratings at Ta=25°C

Parameter	Maximum Rating	Unit	
Power Dissipation	150	mW	
Reverse Voltage	30	V	
Electrostatic Discharge (HBM) ^{*4}	2000	V	
Moisture Sensitivity Level ^{*1}	5a		
Operating Temperature	-40 °C ~+85 °C		
Storage Temperature Range	-40°C~+100°C		
IR Reflow Temperature ^{*3}	260°C for 10 Seconds MAX.		

1. Storage:

- (1). Storage requirements before vacuum bag opened: Temperature<30°C, Humidity<65%RH;
- (2). Check air leakage and vacuum bag damage before opened. If there is any issue found, check the humidity indicator card immediately after bag opened:
 - a. If color changes on "10% circle" of the humidity indicator card only and not the circles of 20% and above, components can be used without additional handling;
 - b. If color changes on both 10% and 20% circles but not the circles of 30% and above, components must be dehumidified according to the conditions of bullet (5);
 - c. If color changes on 10%, 20%, and 30% circle or above, the product should be returned to the supplier for high temperature dehumidification;
- (3). After bag opened, manual soldering or reflow process must follow the following requirements:
 - a. Complete soldering / reflow within 24 hours;
 - b. Requirements of working environment: Temperature<30°C, Humidity<60%RH;
- (4). If the working condition is outside (3)a or (3)b requirement, the components must be dehumidified according to the conditions of bullet (5);
- (5). Low temperature dehumidification: temperature 60 ± 5 °C, 24 hours;
- (6). Shelf life: 60 days. If it's over 60 days from the production date on the package label, the components must be dehumidified according to the condition of bullet (5). If customer is unable to dehumidify, return components to LIGHT for dehumidification.

2. Cleaning:

Use alcohol-based cleaning solvents such as isopropyl alcohol to clean the LED if necessary.

3. IR Reflow Temperature:

It is the Plate Temperature.

4. Caution in ESD:

Static Electricity and surge damages the LED. It is recommend to use a wrist band or anti-electrostatic glove when handling the LED. All devices, equipment and machinery must be properly grounded.

Part No.	SL-T4234PDB120-L375
----------	---------------------

Page | 3 of 9



Electrical Optical Characteristics at Ta=25°C

PARAMETER	SYMBOL	MIN.	ТҮР.	MAX.	UNITS	TEST CONDITIONS	
Reverse Light Current	IL	26	37		μΑ	$V_{R}=5V$ Ee=1mW/cm ² $\lambda p=940$ nm	
Reverse Dark Current	I _D			30	nA	$V_{R}=10V$ Ee=0 mW/cm ²	
Reverse Voltage	V _(R)	30			v	I _R =100μA	
Forward Voltage	V _F			1.5	V	I _F =20mA	
Viewing Angle(X)	$2\theta_{1/2}$		85		Deg.	(Note 1)	
Viewing Angle(Y)	$2\theta_{1/2}$		75		Deg.	(Note 1)	
Rise Time/ Fall Time	tr/tf		50		ns	$V_R=10V$ $R_L=1k\Omega$	
Total Capacitance	C _T		9		pF	$V_{R}=5V$ Ee=0mW/cm ² f=1.0MHz	

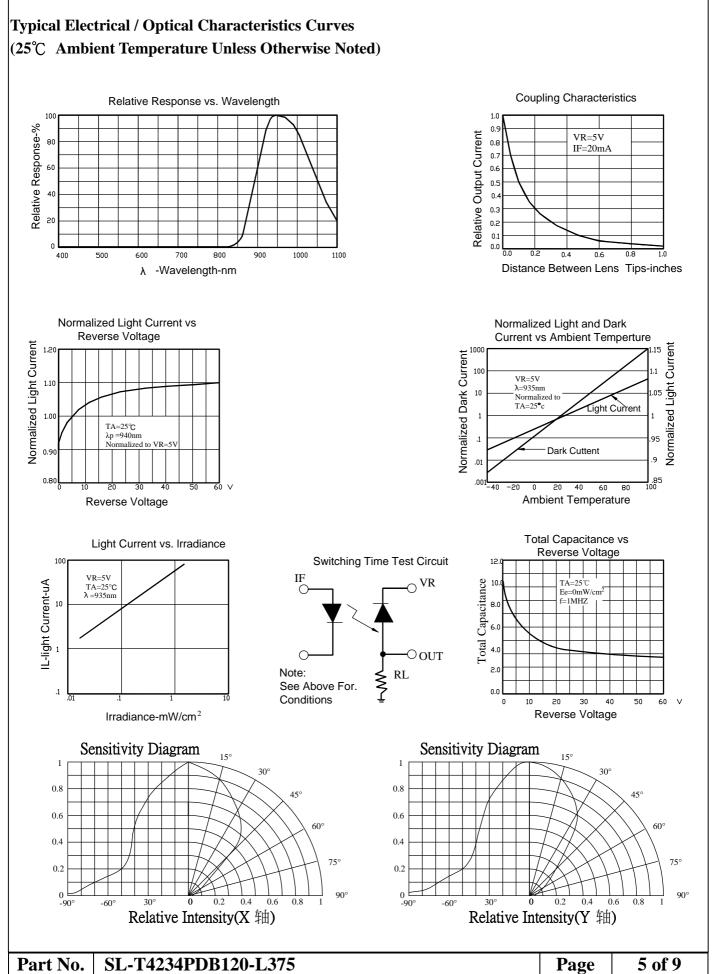
Note:

1. $\theta_{1/2}$ is the off-axis angle at which the Reverse Light Current is half the axial Reverse Light Current.

2. The I_L guarantee should be added $\pm 15\%$ tolerance.

LIGHT





LG-QR-R009-01

LIGHT



Infrared Photo Diode Specification

Commodity: Infrared Photo diode

•Reverse Light Current Bin Limits

BIN CODE	Min.(µA)	Max.(µA)
1	26	31
2	31	37
3	37	44
4	44	53

NOTE: The I_L guarantee should be added $\pm 15\%$ tolerance.

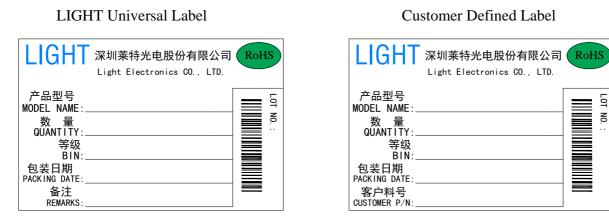
		1	
Part No.	SL-T4234PDB120-L375	Page	6 of 9



LIGHT ELECTRONICS CO., LTD.

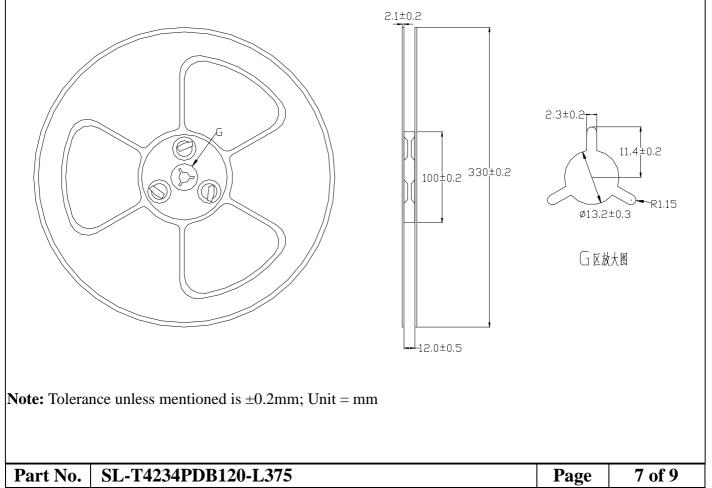


Label Explanation



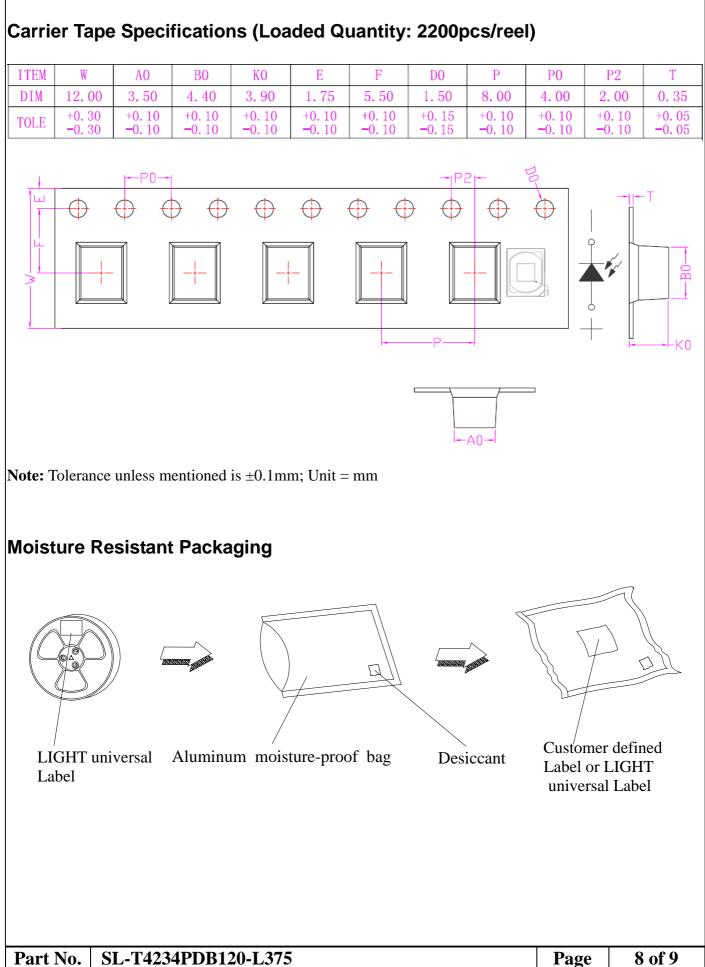
MODEL NAME/产品型号	QUANTITY/包装数量
BIN./分光等级	PACKING DATE/包装日期
CUSTOMER P/N/客户料号	LOT NO./生产批号
REMARKS/备注	/

Reel Dimensions



LIGHT

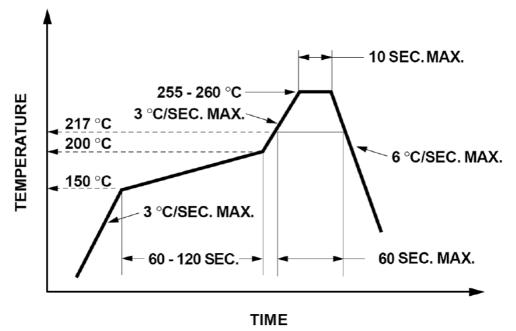








Suggest IR Reflow Condition For Lead Free



- . . .
- 1. Reflow soldering should not be done more than two times.
- 2. When soldering, do not put stress on the LEDs during heating.

Soldering iron

- 1. When hand soldering, the temperature of the iron must less than 300° C for 3 seconds.
- 2. The hand solder should be done only once.

Repairing

Repair should not be done after the LEDs have been soldered. When repairing is unavoidable, a double-head soldering iron should be used (as below figure). It should be confirmed beforehand whether the characteristics of LEDs will or will not be damaged by repairing.

