



SL-T1921SYC020-L190-AL DATA SHEET

 SPEC. NO.
 :
 SZ22101402

 DATE
 :
 2022/10/14

 REV.
 :
 A/0

Approved By:

Checked By:

Prepared By:

Part No.SL-T1921SYC020-L190-ALPage	1 of 8
------------------------------------	--------

LIGHT ELECTRONICS CO., LTD.

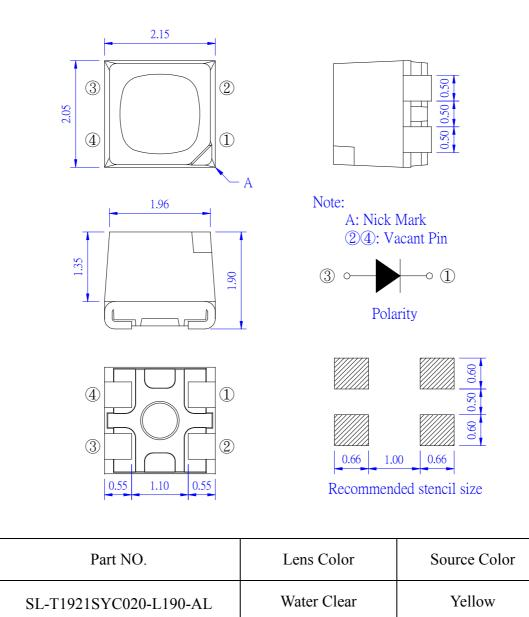
LIGHT

RoH9

Features

- Pb free product—RoHS compliant
- Low power consumption, High efficiency
- Reliable and rugged
- Long life solid state reliability
- Viewing Angle: 110°

Package Dimension



Notes:

- 1. All dimensions are in millimeters.
- 2. Tolerance is ± 0.10 mm unless otherwise noted
- 3. Specifications are subject to change without notice.

Part No. SL-T1921SYC020-L190-AL

Page 2 of 8





Absolute Maximum Ratings at Ta=25℃

Parameter	MAX	Unit	
Power Dissipation	48	mW	
Peak Forward Current ^{*2}	60	mA	
Continuous Forward Current	20	mA	
Reverse Voltage	5	V	
Electrostatic Discharge(HBM) ^{*3}	Discharge(HBM) ^{*3} 2000 V		
Moisture Sensitivity Level ^{*1}	5a		
Operating Temperature Range	-40° C to $+85^{\circ}$ C		
Storage Temperature Range	-40°C to + 100°C		
Reflow Temperature	260°℃ for 10 Seconds MAX.		

1. Storage and operating instructions:

- (1). Storage requirements before vacuum bag opened: Temperature<30°C, Humidity<65%RH;
- (2). Check air leakage and vacuum bag damage before opened. If there is any issue found, check the humidity indicator card immediately after bag opened:
 - a. If color changes on "10% circle" of the humidity indicator card only and not the circles of 20% and above, components can be used without additional handling;
 - b. If color changes on both 10% and 20% circles but not the circles of 30% and above, components must be dehumidified according to the conditions of bullet (5);
 - c. If color changes on 10%, 20%, and 30% circle or above, the product should be returned to the supplier for high temperature dehumidification;
- (3). After bag opened, manual soldering or reflow process must follow the following requirements:
 - a. Complete soldering / reflow within 24 hours;
 - b. Requirements of working environment: Temperature<30°C, Humidity<60%RH;
- (4). If the working condition is outside (3)a requirement, the components must be dehumidified according to the conditions of bullet (5);
- (5). Low temperature dehumidification: temperature 60~65 °C, at least 24 hours;
- (6). Shelf life: 30 days. If it's over 30 days from the production date on the package label, the components must be dehumidified according to the condition of bullet (5). If customer is unable to dehumidify, return components to LIGHT for dehumidification.

2. Peak Forward Current:

Condition for is IFP pulse : Pulse Width ≤ 0.1 ms and duty $\leq 1/10$.

3. Caution in ESD:

Static Electricity and surge damages the LED. It is recommend to use a wrist band or anti-electrostatic glove when handling the LED. All devices, equipment and machinery must be properly grounded.



Electrical Optical Characteristics at Ta=25℃

Parameter	Symbol		Min.	Тур.	Max.	Unit	Test Condition		
		S12	145		185	mcd			
Luminous Intensity	Iv	S13	185		240		$I_F=20$ mA (Note 1)		
		S14	240		310				
Viewing Angle	20 _{1/2}			110		Deg.	(Note 2)		
Peak Emission Wavelength	λp			585		nm	I _F =20mA		
Dominant Wavelength	λd	Y1	585		589	nm	nm	nm	$L=20m\Lambda$ (Note 3)
Dominant wavelength	ла	Y2	589		593		$I_F=20mA$ (Note 3)		
Spectral Line Half-Width	Δλ			15		nm	I _F =20mA		
Forward Voltage	V _F	V2	1.9		2.1	V	L = 20m A		
		V3	2.1		2.3		I _F =20mA		
Reverse Current	I _R				10	μA	V _R =5V		

Note:

1. Luminous intensity is measured with a light sensor and filter combination that approximates the CIE eye-response curve. Tolerance of Luminous Intensity: ±15%.

2. $\theta_{1/2}$ is the off-axis angle at which the luminous intensity is half the axial luminous intensity.

3. The dominant wavelength, λd is derived from the CIE chromaticity diagram and represents the

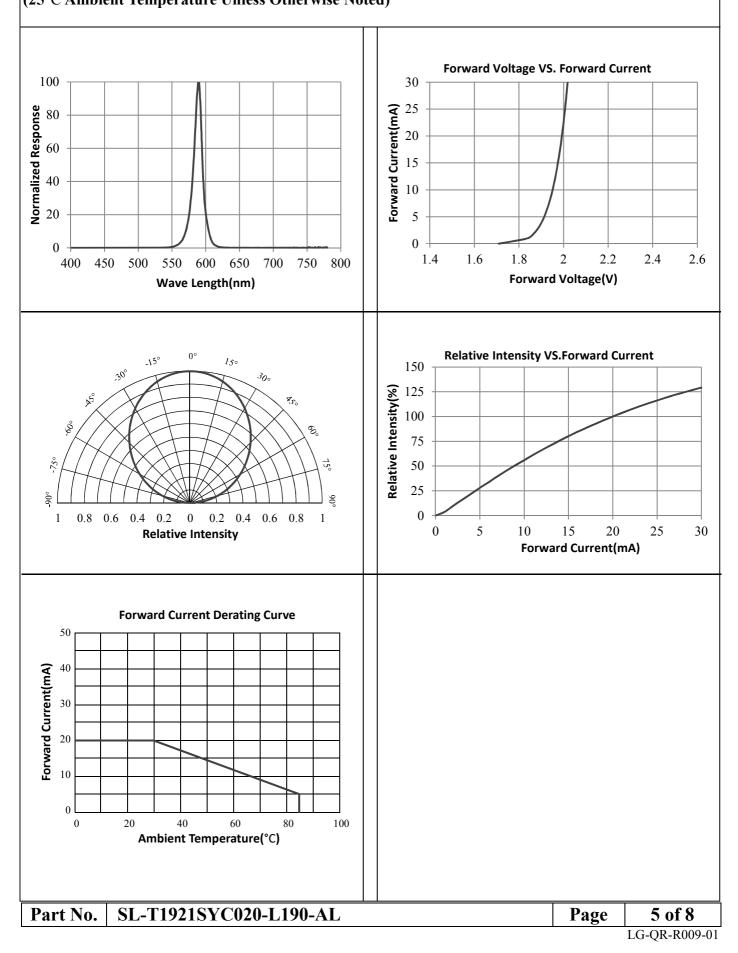
single wavelength which defines the color of the device. Tolerance of Dominant Wavelength: ±1.0nm.
4. Tolerance of Forward Voltage: ±0.1V.

Part No.	SL-T1921SYC020-L190-AL	Page	4 of 8
		8-	

LIGHT



Typical Electrical / Optical Characteristics Curves (25°C Ambient Temperature Unless Otherwise Noted)



LIGHT

LIGHT ELECTRONICS CO., LTD.



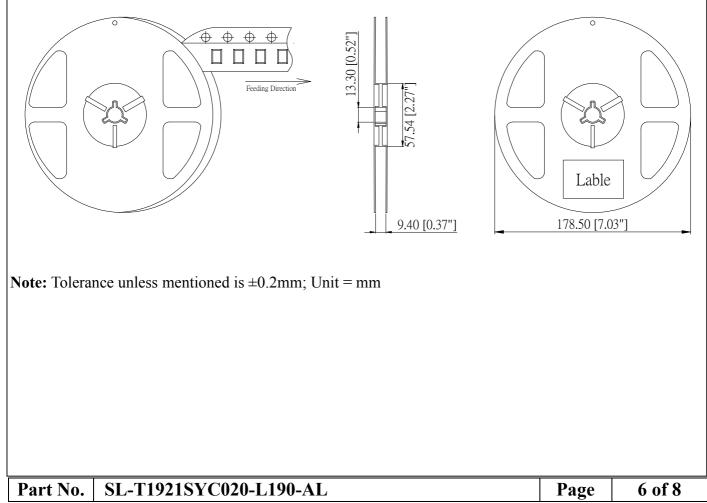
Label Explanation



Customer Defined Label (Aluminum Moisture Proof Bag Label)

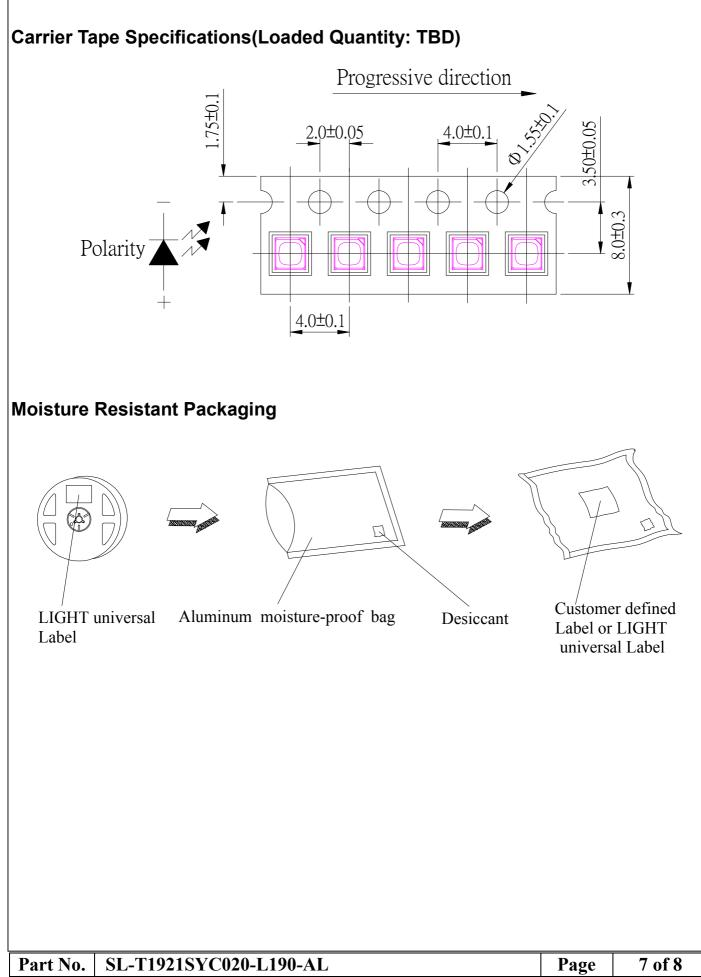
LIGHT	深圳莱特光电股份有限公司 Light Electronics CO., LTD.	RoH	IS
产品型号 MODEL NAME: 数量 QUANTITY:- 等级 BIN:- 包装日期 PACKING DATE:- 客户料号 CUSTOMER P/N:-			LOT NO. :

Reel Dimensions





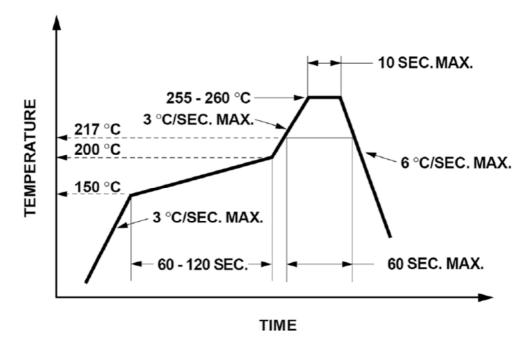








Suggest IR Reflow Condition For Lead Free



- 1. Reflow soldering should not be done more than two times.
- 2. When soldering, do not put stress on the LEDs during heating.

Soldering iron

- 1. When hand soldering, the temperature of the iron must less than 300°C for 3 seconds.
- 2. The hand solder should be done only once.

Repairing

Repair should not be done after the LEDs have been soldered. When repairing is unavoidable, a double-head soldering iron should be used (as below figure). It should be confirmed beforehand whether the characteristics of LEDs will or will not be damaged by repairing.

