



SL-T0603BBC005-L60 DATA SHEET

SPEC. NO. : <u>SZ17121201</u>
DATE : <u>2021/10/17</u>

A/1REV.

Approved By: Checked By: Prepared By:

Part No. SL-T0603BBC005-L60	Page	1 of 8
-----------------------------	------	--------

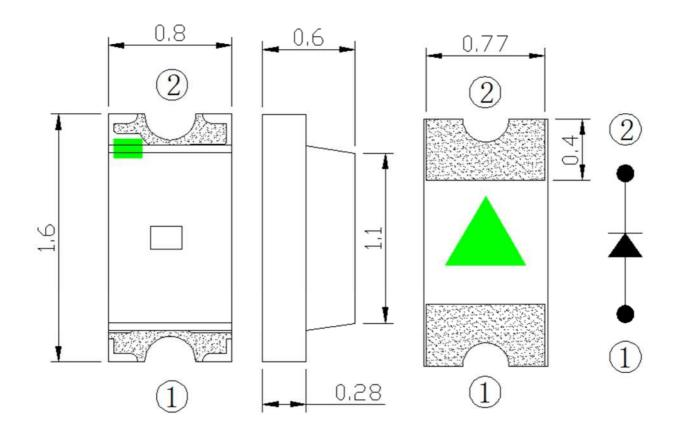




Features

- ◆ Pb free product—RoHS compliant
- ♦ Low power consumption, High efficiency
- Reliable and rugged
- ♦ Long life solid state reliability
- ♦ Viewing Angle: 120°

Package Dimension



Part NO.	Lens Color	Source Color
SL-T0603BBC005-L60	Water Clear	Blue

Notes:

- 1. All dimensions are in millimeters.
- 2. Tolerance is ± 0.20 mm unless otherwise noted
- 3. Specifications are subject to change without notice.

Part No.	SL-T0603BBC005-L60	Page	2 of 8
		0	





Absolute Maximum Ratings at Ta=25℃

Parameter	MAX	Unit	
Power Dissipation	85	mW	
Peak Forward Current*3	80 mA		
Continuous Forward Current	30	mA	
Reverse Voltage	5	V	
Electrostatic Discharge(HBM)*5	1000 V		
Moisture Sensitivity Level*1	4		
Operating Temperature Range	-40°C to + 85°C		
Storage Temperature Range	-40°C to + 85°C		
IR Reflow Temperature*4	260°C for 10 Seconds MAX.		

1. Storage and operation:

- (1). Storage requirements before vacuum bag opened: Temperature<30°C, Humidity<65%RH;
- (2). Check air leakage and vacuum bag damage before opened. If there is any issue found, check the humidity indicator card immediately after bag opened:
 - a. If color changes on "10% circle" of the humidity indicator card only and not the circles of 20% and above, components can be used without additional handling;
 - b. If color changes on both 10% and 20% circles but not the circles of 30% and above, components must be dehumidified according to the conditions of bullet (5);
 - c. If color changes on 10%, 20%, and 30% circle or above, the product should be returned to the supplier for high temperature dehumidification;
- (3). After bag opened, manual soldering or reflow process must follow the following requirements:
 - a. Complete soldering / reflow within 72 hours;
 - b. Requirements of working environment: Temperature < 30°C, Humidity < 60%RH;
- (4). If the working condition is outside (3)a or (3)b requirement, the components must be dehumidified according to the conditions of bullet (5);
- (5). Low temperature dehumidification: temperature 60±5 °C, 24 hours;
- (6). Shelf life: 180 days. If it's over 180 days from the production date on the package label, the components must be dehumidified according to the condition of bullet (5). If customer is unable to dehumidify, return components to LIGHT for dehumidification.

2. Peak Forward Current:

Condition for is IFP pulse: Pulse Width < 0.1 ms and duty < 1/10.

3. Caution in ESD:

Static Electricity and surge damages the LED. It is recommend to use a wrist band or anti-electrostatic glove when handling the LED. All devices, equipment and machinery must be properly grounded.

	Part No.	SL-T0603BBC005-L60	Page	3 of 8
П			0	





Electrical Optical Characteristics at Ta=25°C

Parameter	Symbol	Min.	Тур.	Max.	Unit	Test Condition
Luminous Intensity	Iv	40		70	mcd	I _F =5mA (Note 1)
Viewing Angle	$2\theta_{1/2}$		120		Deg.	(Note 2)
Peak Emission Wavelength	λр		472		nm	I _F =5mA
Dominant Wavelength	λd	465		473	nm	I _F =5mA (Note 3)
Spectral Line Half-Width	Δλ		30		nm	I _F =5mA
Forward Voltage	V_{F}	2.6		3.2	V	I _F =5mA
Reverse Current	I_R			10	μΑ	$V_R=5V$

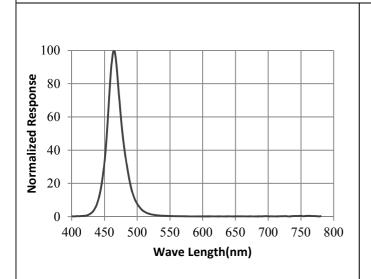
Note:

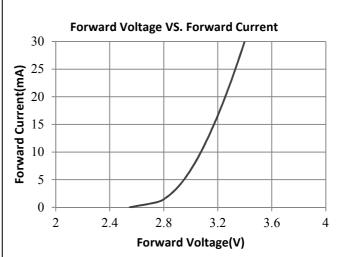
- 1. Luminous intensity is measured with a light sensor and filter combination that approximates the CIE eye-response curve. Tolerance of Luminous Intensity: $\pm 15\%$.
- 2. $\theta_{1/2}$ is the off-axis angle at which the luminous intensity is half the axial luminous intensity.
- 3. The dominant wavelength, λd is derived from the CIE chromaticity diagram and represents the single wavelength which defines the color of the device. Tolerance of Dominant Wavelength: ± 1.0 nm.
- 4. Tolerance of Forward Voltage: ± 0.1 V.

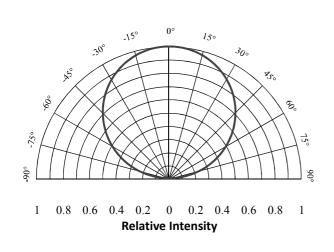


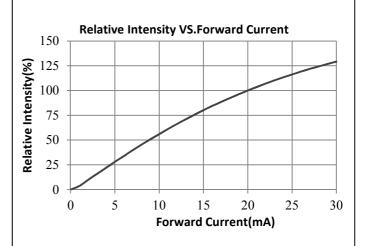


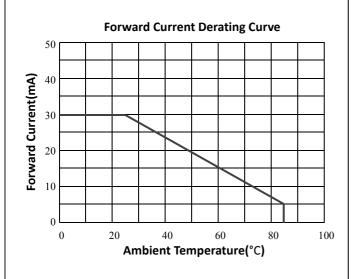
Typical Electrical / Optical Characteristics Curves (25°C Ambient Temperature Unless Otherwise Noted)















Label Explanation

LIGHT Universal Label (Reel Label)

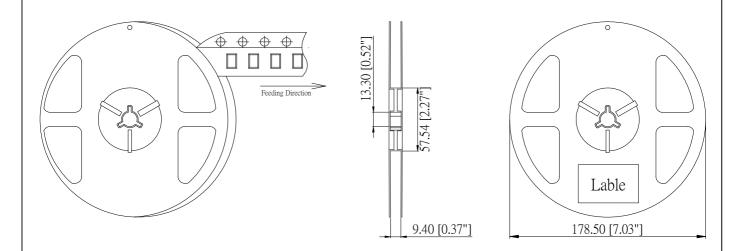


Customer Defined Label
(Aluminum Moisture Proof Bag Label)



MODEL NAME/产品型号	QUANTITY/包装数量
BIN./分光等级	PACKING DATE/包装日期
CUSTOMER P/N/客户料号	LOT NO./生产批号
REMARKS/备注	/

Reel Dimensions



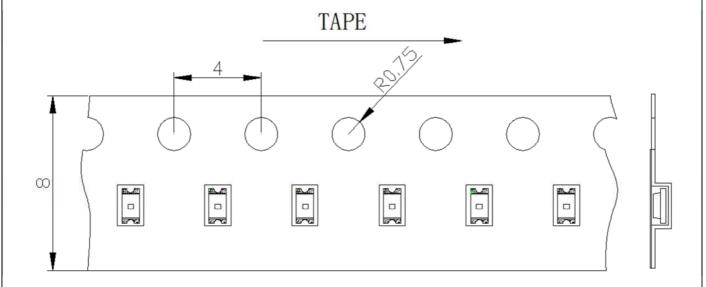
Note: Tolerance unless mentioned is ± 0.2 mm; Unit = mm

Part No.	SL-T0603BBC005-L60	Page	6 of 8

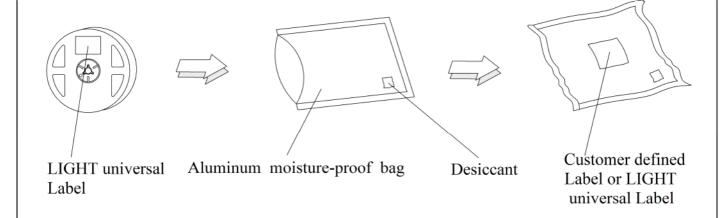




Carrier Tape Specifications(Loaded Quantity: 4000pcs/reel)



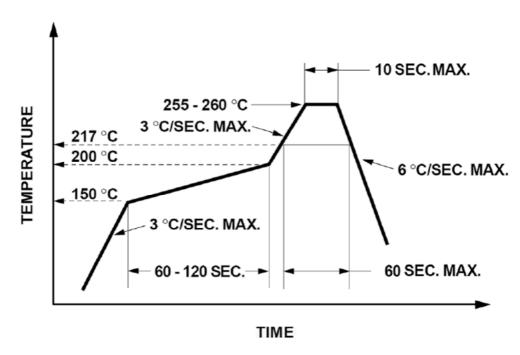
Moisture Resistant Packaging







Suggest IR Reflow Condition For Lead Free



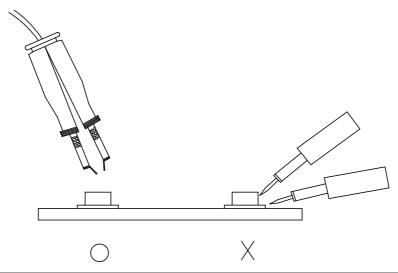
- 1. Reflow soldering should not be done more than two times.
- 2. When soldering, do not put stress on the LEDs during heating.

Soldering iron

- 1. When hand soldering, the temperature of the iron must less than 300°C for 3 seconds.
- 2. The hand solder should be done only once.

Repairing

Repair should not be done after the LEDs have been soldered. When repairing is unavoidable, a double-head soldering iron should be used (as below figure). It should be confirmed beforehand whether the characteristics of LEDs will or will not be damaged by repairing.



Part No. SI	L-T0603BBC005-L60	Page	8 of 8
-------------	-------------------	------	--------