



SL-T0603IRC020-L55 DATA SHEET

SPEC. NO.	: <u>SZ20050901</u>
DATE	: <u>2020/10/22</u>
REV.	: <u>A/2</u>

Approved By:

Checked By:

Prepared By:

Part No.	SL-T0603IRC020-L55	Page	1 of 9
			LG-QR-R009-01

LIGHT ELECTRONICS CO., LTD.

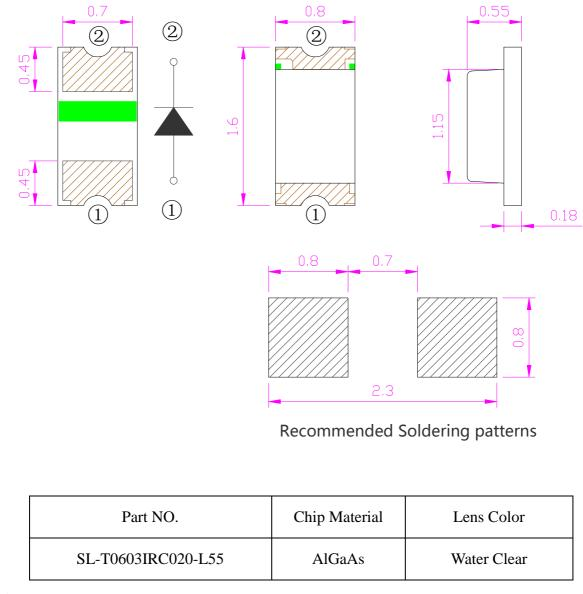




Features

- Pb free product—RoHS compliant
- Low power consumption, High efficiency
- Reliable and rugged
- Long life solid state reliability
- Good spectral matching to Si photo detector

Package Dimension



Notes:

- 1. All dimensions are in millimeters.
- 2. Tolerance is ± 0.10 mm unless otherwise noted.
- 3. Specifications are subject to change without notice.





Absolute Maximum Ratings at Ta=25°C

Parameter	MAX.		
Power Dissipation	75	mW	
Continuous Forward Current	40 mA		
Peak Forward Current ^{*2}	400	mA	
Reverse Voltage	5	V	
Electrostatic Discharge (HBM) ^{*3}	4000	V	
Moisture Sensitivity Level ^{*1}	4		
Operating Temperature	-40°C to $+85^{\circ}\text{C}$		
Storage Temperature	-40° C to $+100^{\circ}$ C		
Reflow Soldering Condition	260℃ MAX for 10 Seconds		

1. Storage:

- (1). Storage requirements before vacuum bag opened: Temperature<30°C, Humidity<65%RH;
- (2). Check air leakage and vacuum bag damage before opened. If there is any issue found, check the humidity indicator card immediately after bag opened:
 - a. If color changes on "10% circle" of the humidity indicator card only and not the circles of 20% and above, components can be used without additional handling;
 - b. If color changes on both 10% and 20% circles but not the circles of 30% and above, components must be dehumidified according to the conditions of bullet (5);
 - c. If color changes on 10%, 20%, and 30% circle or above, the product should be returned to the supplier for high temperature dehumidification;
- (3). After bag opened, manual soldering or reflow process must follow the following requirements:
 - a. Complete soldering / reflow within 72 hours;
 - b. Requirements of working environment: Temperature<30°C, Humidity<60%RH;
- (4). If the working condition is outside (3)a requirement, the components must be dehumidified according to the conditions of bullet (5);
- (5). Low temperature dehumidification: temperature 60-65 °C, at least 24 hours;
- (6). Shelf life: 90 days. If it's over 90 days from the production date on the package label, the components must be dehumidified according to the condition of bullet (5). If customer is unable to dehumidify, return components to LIGHT for dehumidification.

2. Peak Forward Current:

Condition for is IFP pulse: Pulse Width $\leq 100 \mu s$ and duty $\leq 1\%$.

3. Caution in ESD:

Static Electricity and surge damages the LED. It is recommend to use a wrist band or anti-electrostatic glove when handling the LED. All devices, equipment and machinery must be properly grounded.



Electrical Optical Characteristics at Ta=25°C

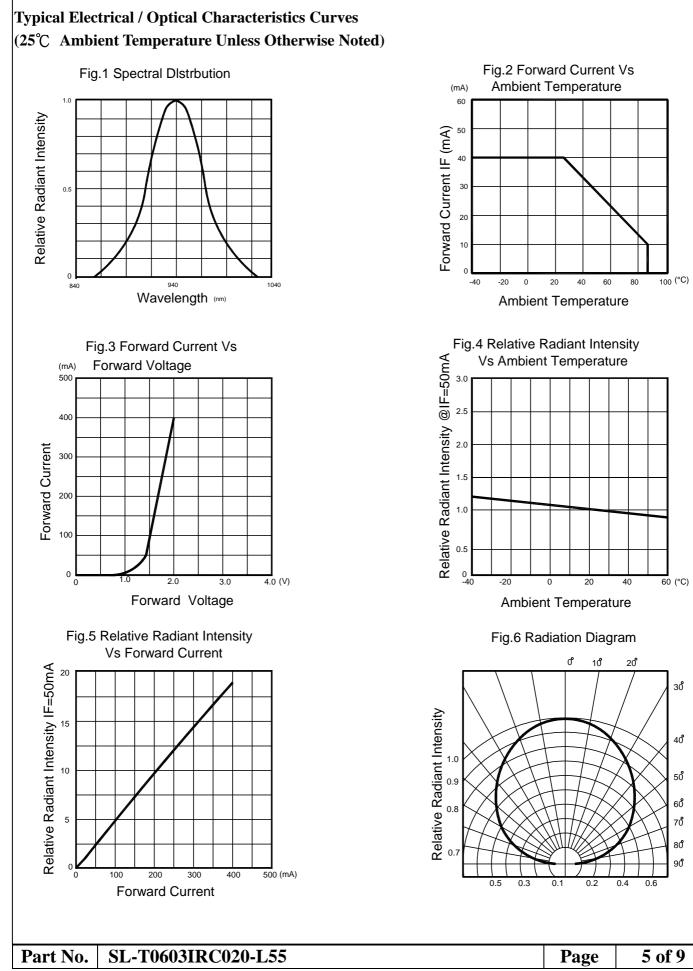
Parameter	Symbol	Min.	Тур.	Max.	Unit	Test Condition
Radiant Intensity	Ie	1.3	2.0		mW/sr	$I_{F}=20mA^{*1,3}$
Viewing Angle(X)	20	120	Dag	I _F =20mA ^{*2}		
Viewing Angle(Y)	$2\theta_{1/2}$		120		Deg.	I _F =20MA
Peak Wavelength	λp		940		nm	I _F =20mA
Spectral Line Half- Width	Δλ		50		nm	I _F =20mA
Forward Voltage	$V_{\rm F}$	1.10	1.35	1.50	V	I _F =20mA
Reverse Current	I _R			10	μΑ	V _R =5V

Note:

- 1. Point sources of the amount of radiation per unit time in a given direction within the unit solid Angle radiated energy.
- 2. $\theta_{1/2}$ is the off-axis angle at which the Radiant Intensity is half the axial Radiant Intensity.
- 3. The Ie guarantee should be added $\pm 15\%$ tolerance.

Part No. SL-T0603IRC020-L55	Page	4 of 9
-----------------------------	------	--------





LG-QR-R009-01



Infrared Emitting Diode Specification

Commodity: Infrared Emitting Diode

•Radiant Intensity Bin Code (At 20mA)

BIN CODE	Min.(mW/sr)	Max. (mW/sr)
15	1.3	1.55
16	1.55	1.85
17	1.85	2.2
18	2.2	2.6

NOTE: The Ie guarantee should be added $\pm 15\%$ tolerance.

Part No. SL-T0603IRC020-L55	Page	6 of 9
-----------------------------	------	--------

LIGHT ELECTRONICS CO., LTD.



Label Explanation

Reel Dimensions

LIGHT Universal Label (Reel Label)



Customer Defined Label (Aluminum Moisture Proof Bag Label)

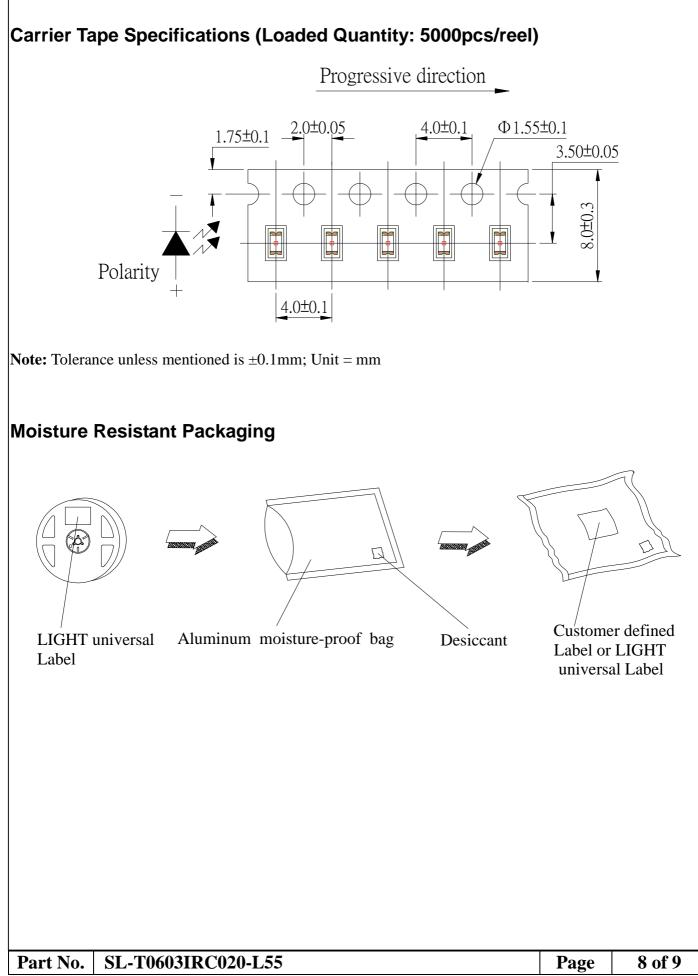
LIGHT	深圳莱特光电股份有限公司 Light Electronics CO., LTD.	RoHS
产品型号 MODEL NAME:- 数量 QUANTITY:- 等级 BIN:- 包装日期 PACKING DATE:- 客户料号 CUSTOMER P/N:-		LOT NO. :

Note: Tolerance unless mentioned is ± 0.2 mm; Unit = mm

Part No. SL-T0603IRC020-L55



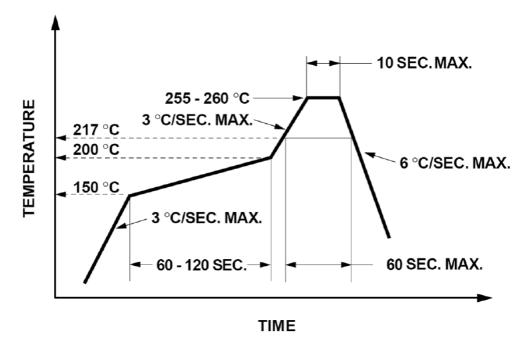








Suggest IR Reflow Condition For Lead Free



- 1. Reflow soldering should not be done more than two times.
- 2. When soldering, do not put stress on the LEDs during heating.

Soldering iron

- 1. When hand soldering, the temperature of the iron must less than 300° C for 3 seconds.
- 2. The hand solder should be done only once.

Repairing

Repair should not be done after the LEDs have been soldered. When repairing is unavoidable, a double-head soldering iron should be used (as below figure). It should be confirmed beforehand whether the characteristics of LEDs will or will not be damaged by repairing.

